

# ENDING EMPLOYMENT IN ROLES PORTALS USER GUIDE



# Login to the desired Contractor Management Portal

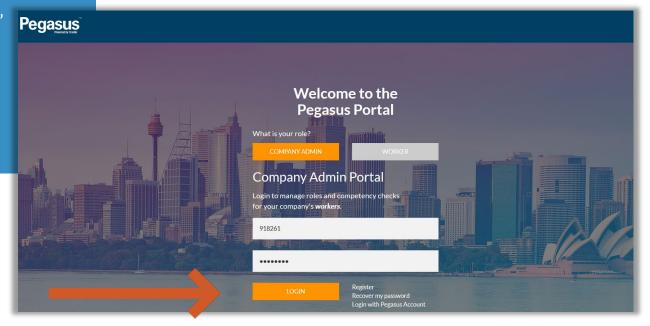


### **LOGIN**

Go to the desired Powered by Onsite Portal

Enter your username and password and click "Login"

- This guide assumes you already have an existing Login and you are an administrator of the desired Contractor Management Portal
- Aim: To allow Portal Users (company administrators) the ability to efficiently remove the employment association / status of their employees who are no longer employed by their company
- Benefit: Company Administrators no longer have to contact Pegasus to request someone to 'End Employment' for their worker





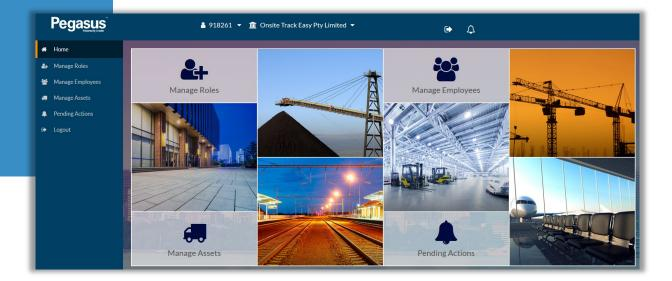
# Login to the desired Contractor Management Portal



### **LOGIN**

After login you will be taken to the portal home page.

- This page is where you start most of the functions related to managing your employees.
- You can manage their roles, add employees, or look up employees that have actions to be completed.











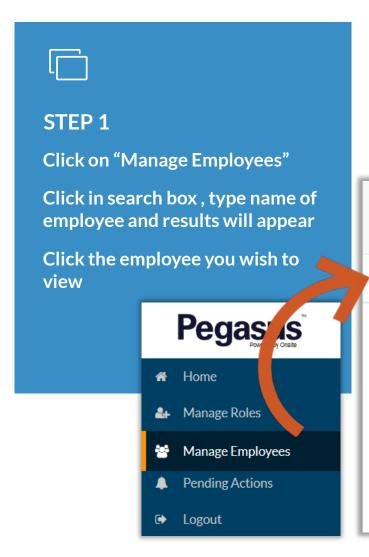
### NOTE

Ending Employment relies on the "Can End Employment" user right in Onsite Track Easy.

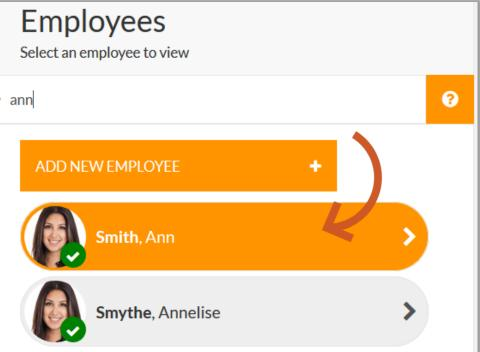
- User rights are detailed more in the Contractor Support page
- https://kb.pegasus.net.au/display/OCCS/Onsite+Contractor

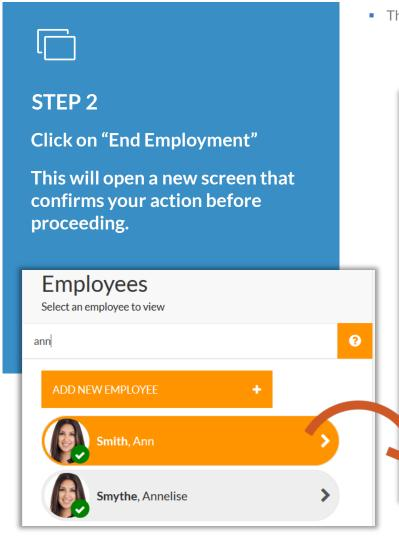




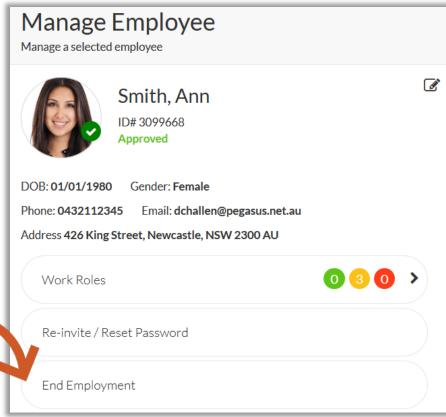


- Employees can be searched by First Name or Last Name.
- As you start typing, the search box will start filtering the employees.





• The End Employment option is now available.





### STEP 3

Click on "Proceed" Take note of the affect of completing the action

Press "Back to Manage Employees" if this was done in error to cancel.

- Ending employment will REMOVE them from your view and your company. If you proceed, you can no longer see them in your Portals.
- They will still retain all competencies and roles, but will no longer be visible to you in any Portals you manage.
- If removed in error, you will need to contact Pegasus to have them reinstated as an employee.
- A slight pause will occur after pressing "Proceed" and it will return you to the Manage Employees page, with the previously selected employee, no longer being visible.

# **End Employment**

End employment for selected employee

### Warning

This will end the employment of the selected employee. Your name and the time at which you do this will be logged for auditing purposes. Are you sure you wish to continue?

If there is any non-completed training, that cannot be 'auto-completed', for the selected employee, you will not be able to end their employment until the person is removed from the training.

Back to Manage Employees

Proceed





# FOR ANY QUESTIONS OR ASSISTANCE PLEASE CALL

1300 131 194

OR EMAIL support@onsitetrackeasy.com.au

